

WRITE EVERYTHING I KNOW ABOUT EACH DOCUMENT TO DETERMINE THE MEANING OF EACH DOCUMENT. WHAT MIGHT THIS DOCUMENT BE ABOUT? DO ANY DOCUMENTS GO TOGETHER? S DECIDE HOW MANY BODY PARAGRAPHS YOU WILL WRITE. HOW DO THESE DOCUMENTS FIT INTO **Now How Do I** CONSTRUCT A THESIS STATEMENT THAT ANSWERS THE PROMPT. WRITE AN INTRODUCTORY

Write A DBQ?




## TWO PARTS DDG OF THE DDG

## = THE DOCUMENTS



## YOU MUST USE THE DOCUMENTS.

- IT IS NOT A QUESTION ABOUT THE DOCUMENTS.
- IT IS A HISTORICAL QUESTION THAT REQUIRES YOU TO INCORPORATE THE DOCUMENTS INTO YOUR ANSWER.
- YOU MUST CITE PEANUT BUTTER (DOCUMENT A)






## Better Together.

## JELLY = YOUR KNOWLEDGE

WHAT YOU LEARNED IN CLASS / YOUR KNOWLEDGE

Ş

THE ESSAY WILL BE MOSTLY JELLY, BUT HELD TOGETHER BY THE PEANUT BUTTER!



## THESTS STATEMENT & INTRODUCTION



## INTRO SHOULD START BROAD AND END IN SPECIFICS (THESIS)

Ş

INTRO NO Peanut Butter!

## USE THE PROMPT TO WRITE YOUR THESIS IT WILL NOT BE A THREE-PRONGED THESIS! - SHOULD BE LAST SENTENCE IN INTRODUCTION

## GENERAL COMMENTS ABOUT ANDREW JACKSON -> VARYING OPINIONS -> THESIS STATEMENT BROAD

Broad Statement

Narrowing Details

Thesis Statement:

Is it answering the QUESTION?

#### Thesis Statement SPECIFIC





ÓBIECTIVE S DRAFT THE HERO BODY PARAGRAPH USING THE (JELLY) YOUR ANALYSIS ANSWERING IT?

## USE DOCUMENTS TO CRAFT **REFER BACK TO THE** QUESTION - ARE YOU

## DOCUMENTS (PB) AND MY UNDERSTANDING/KNOWLEDGE

## 

## MERDIQ





# JARADH VARADH



#### BODY BOTH Peanut Butter and Jelly!

USE THE BODY PARAGRAPHS TO ANSWER THE PROMPT

### INCLUDE:

- YOUR CLASSROOM KNOWLEDGE (JELLY)
- ANALYSIS OF DOCUMENTS (PB) 0
- CITE DOCUMENTS WHEN YOU USE -THEIR ANALYSIS
  - CITE THEM AFTER YOU 0 INTRODUCE THEM THE FIRST TIME
- ANALYSIS (DOCUMENT \_) DO NOT QUOTE DOCUMENTS!!

## NO FLUFF Jelly and Buttel All Peanut


SPECIFIC

Ş

## KEEP IN MIND:

- NO FLUFF 0
- EACH SENTENCE 0 SHOULD HAVE MEANING
- EVERY SENTENCE 0 SHOULD SUPPORT YOUR THESIS

SPECIFIC :



# PARADIS

name and an antiperformance of a second s	
ody Paragraph #	Documents being used in this paragrap
heme/Topic of this Paragrap	ih:
opic Sentence:	
otaile / Analysis	
etails / Analysis	

#### How to Cite Documents:

- When you introduce your analysis of a document, you need to cite that you're using t Example: The settlers were outraged when England instructed them to move from the (Document A). They had helped win that land in the French and Indian War
- · You only have to cite the document once per paragraph.

Closing Sentence:

Body Paragraph #	Documents being used in this paragraph:
Theme/Topic of this Para	graph:
Topic Sentence:	
Details / Analysis	
<ul> <li>How to Cite Documents:</li> <li>When you introduce your</li> </ul>	analysis of a document, you need to cite that you're using that docume to outraged when England instructed them to move from the Ohio River
(Document A). They had I	helped win that land in the French and Indian War document once per paragraph.
	Theme/Topic of this Para





**OBJECTIVES** /KNOWLEDGE (JELLY) RESPONSE

## TYPED DBQ - DUE TUES, FEB 18 SAM

ANSWERING IT? WRITE A CONCLUSION THAT SUMMARIZES YOUR

IS STRONG IN THIS USE DOCUMENTS TO CRAFT YOUR ANALYSIS - REFER BACK TO THE QUESTION - ARE YOU

WRITE TYRANT PARAGRAPH USING THE DOCUMENTS (PB) AND MY UNDERSTANDING



# JARADH VARADH



#### BODY BOTH Peanut Butter and Jelly!

USE THE BODY PARAGRAPHS TO ANSWER THE PROMPT

### INCLUDE:

- YOUR CLASSROOM KNOWLEDGE (JELLY)
- ANALYSIS OF DOCUMENTS (PB) 0
- CITE DOCUMENTS WHEN YOU USE -THEIR ANALYSIS
  - CITE THEM AFTER YOU 0 INTRODUCE THEM THE FIRST TIME
- ANALYSIS (DOCUMENT \_) DO NOT QUOTE DOCUMENTS!!

## NO FLUFF Jelly and Buttel All Peanut


SPECIFIC

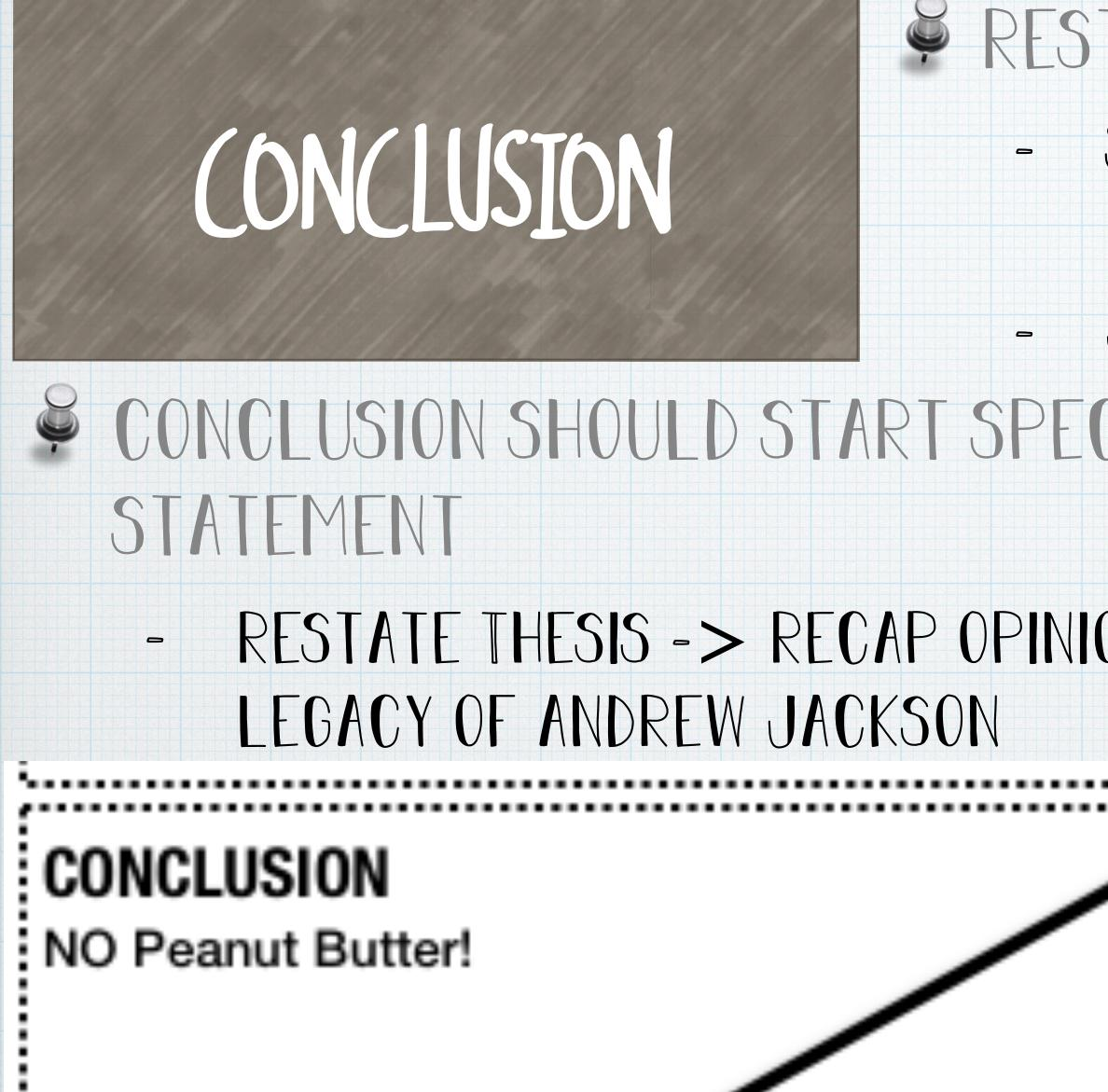
Ş

## KEEP IN MIND:

- NO FLUFF 0
- EACH SENTENCE 0 SHOULD HAVE MEANING
- EVERY SENTENCE 0 SHOULD SUPPORT YOUR THESIS

SPECIFIC :





## CONCLUSION RESTATE YOUR THESIS SHOULD BE IN DIFFERENT WORDS THAN YOUR INTRODUCTORY THESIS SHOULD BE FIRST SENTENCE IN CONCLUSION CONCLUSION SHOULD START SPECIFIC AND END IN A BROAD, FINALIZING

### - RESTATE THESIS -> RECAP OPINIONS OF HIM -> GENERAL STATEMENT ABOUT



Re-State Thesis Statement

#### BROAD





ÓBIECTIVE FINISH YOUR CONCLUSION PARAGRAPH STYPE THE DBQ INTO GOOGLE DOCS AND SHARE WITH MS. G USE DOCUMENTS TO CRAFT YOUR ANALYSIS **REFER BACK TO THE** QUESTION - ARE YOU ANSWERING IT?



## YOUPROGRASTINATED YOUR DBO

## YOU MUST BEQUITETHE REBEL

